## Nurses' Perspectives on Clinical Oxygen Administration at Omdurman Teaching Hospital 2015

MOHAMMED ABDALLA ALI ABDUALBAGY\* EGBAL ABBASHAR ALGAMAR\*\*

#### **Abstract**

Nurses play a pivotal role in the administration of oxygen therapy in patients at risk of respiratory dysfunction. The failure of nurses to recognize and respond to respiratory dysfunction may result in patients suffering respiratory related adverse events such as unexpected death. The aim of this study was to assess the competence of nurses regarding administration of oxygen therapy. Methods: The study is a descriptive cross-sectional hospital-based study conducted in emergency department at Omdurman Teaching Hospital. The study enrolled all nurses at the Emergency Department of the mentioned hospital (n=67). The data were collected by using a questionnaire and an observation checklist, and then they were processed by using the Statistical Package for Social Sciences (SPSS) – version (16), and presented in simple frequency tables, figures and cross tabulations. The collected data was managed using Likertscale to measure the association between demographic data of the nurses and their qualification, whichwas checked using P-value 0,05. Theresults of the study revealed that: nurses knowledge about the major indications of oxygen administration was fair, whereas their knowledge about devices that deliver low flow rate oxygen was poor. The results also showed that about half of the respondent nurses

<sup>\*</sup> M.Sc. in Medical Surgical Nursing.

<sup>\*\*</sup> PhD in pediatrics nursing and child health— Al-Neelain University, Faculty of Nursing Science.

did not know the normal oxygen saturation (SPO<sub>2</sub>) and most of nurses did not monitor oxygen saturation after administered oxygen. Association between nurses' qualification and their level of knowledge about the major indications of oxygen administration was significant (P-value =0.04); conversely, the association between the nurses' experience and their knowledge of the methods used to assess patients' needs to oxygen administration was not significant (P-value =0.83).

**Conclusion:**nurses attheemergency Department of Omdurman Teaching Hospitaldo not have sufficient knowledge and practiceon oxygen administration.

On the base of the conclusion the researcher recommended that the Nurses' should be provided with regular workshops and training courses to gain highly competent nurses' knowledge, skills in health care services guided by respect for children and families and focus on offer patients' best chance for optimal quality of life .Further and international researches are needed.

Key terms: oxygen administration, emergency nurses, normal oxygen saturation.

ملخص البحث

الخلفية: ملخص البحث

الخلفية: يؤدي الممرضون دورا حيوياً في إعطاء الأوكسجين للمرضى المعرضين لخطر ضعف الجهاز التنفسي. قد يؤدي فشل الممرضين فيا لتعرف على ضعف الجهاز التنفسي والاستجابة له كما ينبغي إلى مضاعفات سلبية ذات صلة بالجهاز التنفسي مثل الموت الفجائي. الأهداف: يتمثل الهدف العام للدراسة في الكشف عن مدي كفاءة الصفحة الممرضين لإعطاء الأكسجين. الطرق والوسائل: هذه الدراسة هيعبارة عن دراسة وصفية مستعرضة، أجريت في قسم الطوارئ في مستشفى أم درمان التعليمي، وشملت العينة جميع الممرضين (ن =67) في قسم الطوارئ. واستخدم الباحث اداتي الإستبانة وقائمة اختيار

الملاحظة لجمع البيانات المطلوبة للدراسة. وتمتحليل البيانات باستخدام الحزمة الإحصائية للعلوم الاجتماعية SPSSبإستعمال النسخة رقم (16). وعرضت البيانات باستخدام جداول التكراروالنسب المئوية والرسومات البيانية.أيضا تمت ادارة البيانات باستخدام مقياس "ليكارت" لقياس الإرتباطات الإحصائية بين المتغيرات الديمغرافية لعينة الممرضين وخبرة الممرضين ومؤهلاتهم ومعرفتهم.النتائج:أوضحت الدراسة أن مستوى معرفة الممرضين للدواعي الرئيسية لإعطاء الأكسجين كانت متوسطة،بينما كانتمعرفتهمبالأجهزة التي تقدم معدل انسياب أوكسجين منخفض معرفة ضعيفة؛ أيضا أبانت النتائج أنأكثر من يراقبوا تشبع الأكسجين بعد إعطاء الأكسجين (SPO2) في الدم،ومعظمهملم يراقبوا تشبع الأكسجين بعد إعطاء الأكسجين ومعرفتهم للمؤشرات الرئيسية لإعطاء الأكسجين ذات دلالة احصائية ، بعكس العلاقة بين خبرةالممرضين ومعرفتهم للأساليب المستخدمة لتقييم احتياجات المريض إلى خبرةالممرضين التيتكن كبيرة وليست ذات دلالة احصائية.

الخاتمة: ممر ضيالطوارئ في مستشفى أم درمان التعليميلم تكن لديهم معرفة كافية بإعطاء الأكسجينولا ممارسة عملية كافية له.

استنادا على خلاصة النتائج من البحث يوصى الباحث بضرورة اقامة ورش عمل ودورات تدريبية للمرضين حتى يؤدي الممرض عملة بكفاءة في معرفة وعمل المهارة. الاتجاة الى اجراء بحوث تجريبية او عملية .

مصطلحات مفتاحية: إعطاء الأوكسجين، ممرضي الطوارئ، تشبع الأكسجين في الدم

### **Introduction:**

Oxygen (O<sub>2</sub>) is probably the most common drug to be used in the care of patients who present with medical emergencies; appropriately 34% of ambulance journeys involve oxygen use at some stage and national audit data suggest that 18% of hospitals in patients in the United Kingdom(UK) are being treated with oxygen at any given time<sup>(1)</sup>.

A study conducted in UK which aimed to testdoctors' and nurses' knowledge of oxygen therapyrevealed that a quarter of the doctors and nearly half of thenurses were unable to select the correct dose and method of administration of oxygen in the event of cardio-respiratory arrest<sup>(2)</sup>.

As most studies and medical reports indicate, oxygen therapy is one of the most indispensible considerations in the managementand treatment of disease across a myriad ofmedical and surgical specialties. An imperative part of nurses' role is to assess patients for early signs of hypoxia and decide whether there is a needfor supplemental oxygen. On the other hand, delaying oxygen administration because of theneed for a medical order may significantly affect the patient's outcome <sup>(4)</sup>. Nurses frequently and independently make decisions about the selection and management of low flow oxygen therapy devices. Indeed, administering supplemental oxygen in a timely and appropriate manner is a fundamental aspect of patients' care<sup>(5)</sup>.

In an Australian study, an online questionnaire was designed and administered to intensive care nurses working in Australia and New Zealand. The study aimed to establish if there was variability in oxygen therapy practices of critical care nurses and examine the degree of variability; it found that there is limited evidence to inform or support critical care nurses'oxygen therapy practices<sup>(6)</sup>.

## **Research Methodology:**

This is a descriptive cross-sectional study conducted at Omdurman Teaching Hospital.Omdurman Teaching Hospital

was established in 1898. It is located between Al-Khalifa Mosque and the Doctors' Street in Al-Shuhadā neighborhood in Omdurman Locality, Sudan. It has varies specialties such as urology, medicine and cardiology. It has a number of units such as Coronary Care Unit, Intensive Care Unit and Traumaand Emergency Department. Emergency Department, where the study was conducted, includes smaller units and wards forsorting and classifying patients, and then referring them to the appropriate room according to their conditions. For example: Asthmatic Room is assigned for asthmatic patients; C<sub>1</sub> Room for male patients; C2Room for female patients; AB Room for critically ill patients; TraumaRoom for traumatic patients. The population of this study consisted of permanent nursing staff who had been workingat the Traumaand EmergencyDepartment for more than one year. They had various academic qualifications: diploma, bachelor, and master degree in nursing science. They worked ineithermorning shifts or night shifts at Asthmatic Room, C<sub>1</sub>Room, C<sub>2</sub>Room, AB room and Trauma Room. National service nurses and students of nursing science under training were excluded from the sample.

The total size of the sample was (67) nurses. The total coverage technique was adopted, as the total census was less than (200) (7).

The relevant data of the study were collected using a structured questionnaire and an observational checklist. The information collected included, in addition to the personal and demographic data, the respondent nurses' knowledgeabout: indications of oxygen administration, low flow oxygen delivery devices, determination of oxygenation status, clinical evaluation of respiratory status, and pulse oximetry and arterial blood gases analysis. In addition to knowledge, information regarding the nurses' practice of oxygen administration was also collected by the same instruments.

Data analysis was carried out by the Statistical Package for Social Science (SPSS) version 16.0. Measuresincluded: percentage and mean, and the binary outcome variable was created. Methods of graphical presentation included: frequency and percentage tables, bar graphs and pie graphs. The level of significance selected for this study was p value equal to or less than (0.05). The study proposal was ethically cleared by the Ethical Committee of Al-Neelain University and a written agreement was obtained from the Ministry of Health of Khartoum State — Department of Research Management, and the concerned officials of the hospital in which the study was conducted. Then a verbal consent was obtained from each one of the participants (nurses) of the study.

### **Results:**

Table (1): demographic variables of the nurses (n=67).

<b>Background variables</b>	Frequency	Percent	
Age in years			
20-25	25	37.4%	
26-30	29	43.3%	
31-35	11	16.3%	
36-40	2	3%	
Total	67	100.0%	
Qualification			
Diploma	50	74.6%	
Bachelor	5	7.5%	
Master	12	17.9%	
Total	67	100.0%	
<b>Experience in years</b>			
1-3years	40	59.7%	
4-6years	25	37.3%	
>6years	2	3.0	
Total	67	100.0%	
Training courses			
Yes	8	11.9%	
No	59	88.1%	

# المجلة العلمية لجامعة الإمام المهدي العدد (12) ديسمبر 2018م Nurses' Perspectives

Total	67	100.0%

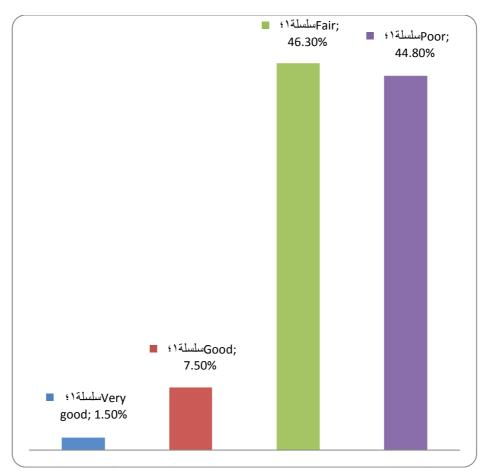


Fig. (I): level of nurses' knowledge about major indications of oxygen administration.(n=67)

Table (2): Responses of the nurses about normal range of oxygen saturation  $(SPO_2)$ :(n=67)

Item	Frequency	Percent
Know	33	49.3%
not know	34	50.7%
Total	67	100.0%

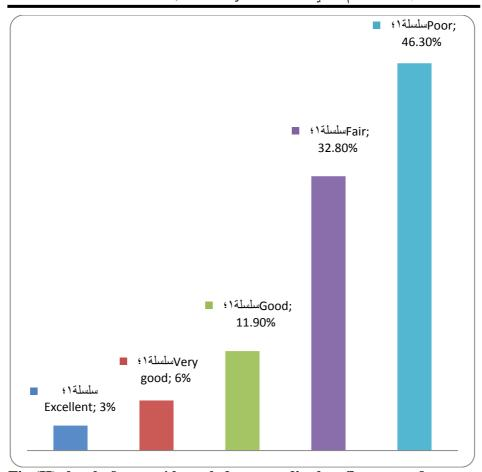


Fig (II): level of nurses' knowledge regardinglow flow rate of oxygen delivery devices. (n=67)

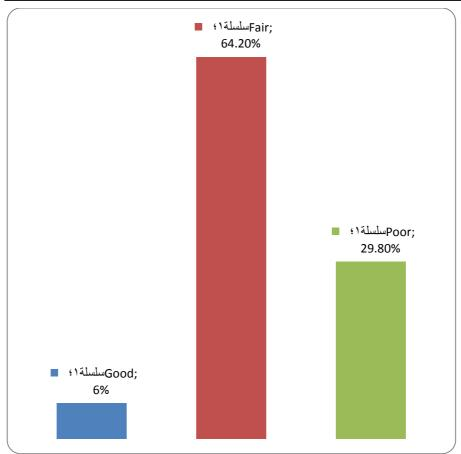


Fig (III) knowledge of nurses' about the method used to assess patient needs to oxygen. (n=67)

Table (3): the relationship between nurses' qualification and their knowledge about major indications of oxygen administration: (n=67)

Qualification		Knowledge level:							
	Very	Good	Fair	Poor					
	good								
Diploma	0	2	21	27	50				
	0%	4%	42%	54%	100%				
Bachelor	1	3	8	3	15				
	6.7%	20%	53%	20%	100%				
Master	0	0	2	0	2				
	0%	0%	100%	0%	100%				
Total	1	5	31	30	67				
	1.5%	7.5%	46.3%	44.3%	100%				

P value=0.04

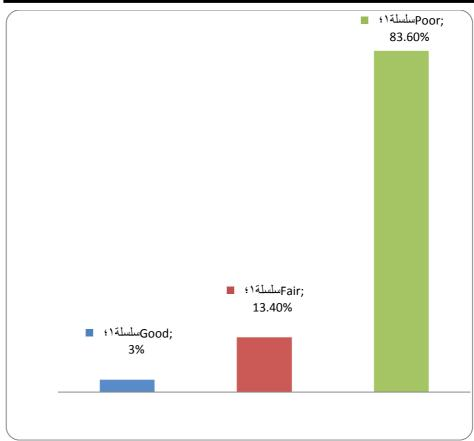


Fig. (VI):level of nurses' knowledge regarding factors that cause inaccurate pulse oximetry reading. (n=67)

Table (4) Relationship between nurses' qualification and their knowledge regarding low flow rate oxygen delivery devices: (n=67)

	Knowledge	e level:	<u>, 8</u>			_
Qualification	Excellent	Very good	Good	Fair	Poor	total
Diploma	0	2	7	16	25	50
	0%	4%	14%	32%	50%	100%
Bachelor	2	1	1	6	5	15
	13.3% 6.7%		7% 6.7% 4		33.3%	100%
	0	1	0	0	1	2
Master						

المجلة العلمية لجامعة الإمام المهدي العدد (12) ديسمبر 2018م

	0%	50%	0%	0%	50%	100%
	2	4	8	22	31	67
Total						
	3%	6%	11.9%	32.8%	46.3%	100%

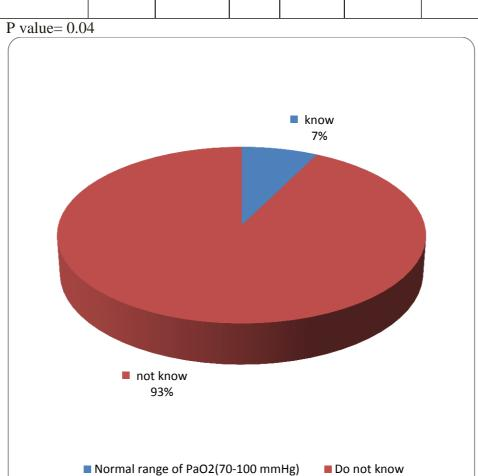


Fig (V): nurses knowledge about normal partial pressure of oxygen in arterial blood. (n=67)

Table (5) Responses of the nurses onnormal range of PaCO<sub>2</sub>: (n=67)

Item	Frequency	Percent
Normal range of	5	7.5%
PaCO <sub>2</sub> 35-45mmHg		
Do not know	62	92.5%
Total	67	100.0%

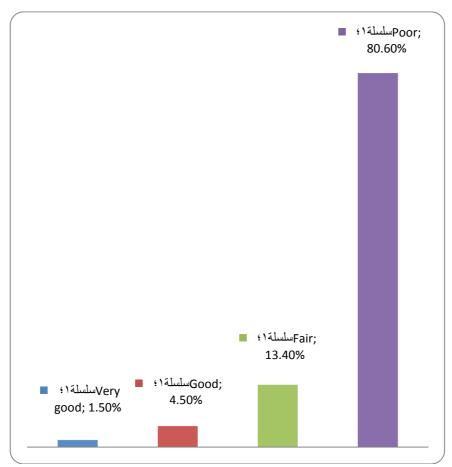


Fig. (VI): nurses' awareness of clinical manifestations of hypoxemia. (n=67)

Table (6):association between nurses' experience and knowledge of the methods used to assess patients' needs to oxygen therapy: (n=67)

Experience in	Knowledge leve	Total		
years	Good	Fair	Poor	
1-3years	3	24	13	40
	7.5%	60%	32.5%	100%
3-6years	1	10	4	15
	6.7%	66.7%	26.7%	100%
>6years	0	9	3	12
	0%	75%	25%	100%

# الجلة العلمية لجامعة الإمام المهدي العدد (12) ديسمبر 2018م Nurses' Perspectives

Total	4	43	20	67
	6.7%	64.2%	29.9%	100%

P value = 0.83

Table (7):nurses'practice of oxygen administration: (n=67)

Table (7):IIu	II SCS	practi		oxygen	aun				<u></u>	
Items	Do	ne	Not		No	t done	Not	t olicable	To	tal
				ropriat	110	t done	upi	пррисцые		
			e	ортш						
	F	P	F	P	F	P	F	P	F	P
1-Verify the	1	20.9	17	25.4	3	49.2	3	4.5%	6	100%
doctor's	4	%		%	3	%			7	
orders for										
oxygen										
therapy										
2-hand	1	14.9	6	9%	4	73.1	2	3%	6	100%
washing	0	%			9	%			7	
before										
administratio										
n of oxygen										
3-Wearing	5	86.6	4	6%	4	6%	1	1.5%	6	100%
gloves	8	%	-						7	
4-	8	11.9	3	4.5%	5	77.6	0	0%	6	94%
Confirming		%			2	%			3	
the patient's										
identity 5-	1	16.4	_	7.50/	_	74.6	1	1.50/		1000/
_	1	16.4 %	5	7.5%	5	74.6 %	1	1.5%	6	100%
Respiratory rate	1	90			0	90			′	
6- Breathing	8	11.9	4	6%	5	80.6	1	1.5%	6	100%
pattern	0	%	-	0 70	4	%	1	1.570	3	10070
7-Pulse rate	5	7.5%	5	7.5%	5	83.6	1	1.5%	6	100.1
7 Tuise rate		7.570		7.570	6	%	1	1.570	7	%
8-blood	3	4.5%	2	3%	5	88.1	3	4.5%	6	100.1
pressure			-		9	%		110 / 0	7	%
9-Oxygen	1	20.9	5	7.5%	4	70.1	1	1.5%	6	100%
saturation	4	%			7	%			7	
10-Lung	2	3%	3	4.5%	5	88.1	3	4.5%	6	100%
sounds					9	%			7	
11-Explain	1	23.9	4	6%	4	65.7	3	4.5%	6	100%
procedure to	6	%			4	%			7	
the patient if										
possible										
12-Put the	2	41.8	15	22.4	2	35.8	0	0%	6	100%
patient in	8	%		%	4	%			7	

# المجلة العلمية لجامعة الإمام المهدي العدد (12) ديسمبر 2018م Nurses' Perspectives

				_		_				
semi or high										
fowler										
position										
13-Adjust	1	26.9	30	44.8	1	19.4	6	9%	6	100%
oxygen flow	8	%		%	3	%			7	
rate										
14-Apply	5	76.1	16	23.9	0	0%	0	0%	6	100%
oxygen	$\begin{array}{ c c c c c c c c c c c c c c c c c c c$	%	10	%		070		0 70	7	10070
device to the	1	'0		/0					′	
patient										
15-Check	4	6%	2	3%	1	19.4	4	71.6	6	100%
ABG values	-	070		370	3	%	8	%	7	10070
16-Monitor	1	17.9	3	4.5%	5	77.6	0	0%	6	100%
pulse	2	%		4.570	$\frac{3}{2}$	%		0 70	7	10070
oximetry	~	70			~	70			′	
reading 17-Observe	1	16.4	4	6%	5	77.6	0	0%	6	100%
	1	16.4 %	4	0%	5 2	%	0	U%	6	100%
the patient's	1	90			2	90			'	
skin integrity	_	24.2	20	41.0	1	22.0		00/		1000/
18-Remove	2	34.3	28	41.8	1	23.9	0	0%	6	100%
the gloves	3	%	-	%	6	%		201	7	1000/
19-Hand	1	19.4	5	7.5%	4	70.1	2	3%	6	100%
washing after	3	%			7	%			7	
oxygen										
administratio										
n				0						100
20-Date of	4	6%	0	0%	1	28.4	4	65.6	6	100%
oxygen					9	%	4	%	7	
administratio										
n										
21-Time of	4	6%	0	0%	1	26.8	4	67.2	6	100%
oxygen					8	%	5	%	7	
administratio										
n										
22-Oxygen	1	1.5%	3	4.5%	1	28.3	4	65.7	6	100%
delivery					9	%	4	%	7	
device used										
23-Oxygen	4	6%	0	0%	1	28.3	4	65.7	6	100%
flow rate					9	%	4	%	7	
24-	3	4.5%	0	0%	2	31.3	4	64.2	6	100%
respiratory					1	%	3	%	7	
rate										
25-pulse	3	4.5%	0	0%	1	28.3	4	67.2	6	100%
oximetry					9	%	5	%	7	

المجلة العلمية لجامعة الإمام المهدي العدد (12) ديسمبر 2018م Nurses' Perspectives

reading										
26-Nurses's	4	6%	2	3%	1	25.3	4	65.7	6	100%
name					7	%	4	%	7	
27-Nurses's	4	6%	0	0%	1	25.3	4	68.7	6	100%
signature					7	%	6	%	7	

P: percent: frequency

### **Discussion**

The most frequent age group among the nurses was the group old (29 (26-30)years nurses: representing 43.3%). Regarding their qualification, about (74%)of the respondent nurses had a diploma degree. experience, (59.7%) of thenurses have had experience in ERwhich range between (1-2) years, whereas a tiny minority of nurses (11.9%) have received training courses in oxygen administration. The first finding agrees with afinding obtained by asimilar study conducted in Ethiopia(2015) revealedthat the age of most of the nurses under study ranged between (26-30) years old  $(73\%)^{(8)}$ .

In the present study, nurses' knowledgeof themajor indications of oxygen administration was fair (46.3 %). Major indications of reducedoxygen administration include: partial pressure of oxygen in arterial blood, decrease of myocardial work load, tachypnea, chest pain, dyspnea, low oxygen saturation in blood, cardiac arrest, and hypoxia. (9, 10, (11)). One result of this studyalso revealed that nurses'knowledgeof the device that can rate of oxygen Furthermore, concerning their responses to the suggested flow rate delivered by each device, most ofthe respondent nurses did not know the appropriate low rate (nasal prong(70.1%), simple face mask(88.1%), partial re-breathing mask (88.1%) and non-rebreathing mask (95.5%)). Comparing this finding of the study with a previous study conducted in the UK in (2006) to test doctors' and nurses' knowledge against oxygen therapy, the study found that the findings are similar. That UK study in which about 30 doctors and 53 nurses participated revealed that a quarter of the doctors and nearly half of nurses were unable to select the correct dose and method of administration of oxygen in the event of cardio-respiratoryarrest<sup>(2)</sup>. Also the same finding of our study is similar to a finding obtained by study done in Ghana(2015)which aimed gain full understanding of nurses' perspectives on clinical administration of oxygen in emergency and immediate postoperative environment at KBTH. That studyfound that nurses who are working in surgical and medicine emergency did not have adequate information about the appropriate dose of oxygencorrespondent to the condition of the patient<sup>(8)</sup>.

The researchersalsofound that the nurses'knowledge regarding the methods used to assess patients' needs to oxygen administration was fair. Methods used to assess patients'needs to oxygen administrationinclude: clinical evaluation, pulse oximetry and arterial blood gases analysis<sup>(10)</sup>.

The results of the study also indicated nurses' knowledge about the clinical manifestations of hypoxemia was poor. Clinical manifestations of hypoxemia are: changes in mental status, tachycardia, increased blood pressure, dyspnea, diaphoresis, cold extremities and cyanosis (12). The researcher found that significant relationship(p betweenthenurses' qualification and themajor indications of oxygen therapy. Besides, the present study revealed that there was statistically significant relationship between thenurses' qualification andtheir knowledge of low flow rate oxygen delivery devices(p value 0.04). The study verified that there was statically significantassociation between nurses'experience and their knowledge of assessing patients' needs to oxygen administration (p value 0.83).

A minority of the nurses (only one-fifth) in this study verified the doctor's order (20%) concerning oxygen administration to patients. Oxygen is considered to be a drug requiring a medical prescription and is subject to any law that covers its use and prescription. Administration is typically authorized by a physician following legal written instructions to a qualified nurse<sup>(5)</sup>. A minority of therespondentnurses applied handwashing before administering oxygen (14.9%). It is worth mentioning here that the use of gloves does not replace the need for cleaning hands<sup>(13)</sup> and hygiene must be strictly observed when appropriate regardless of the indications for glove use<sup>(13)</sup>. The majority of the nurses (86.6%) said they would wear gloves before administering oxygen. Gloves should, therefore, be used during all patient-care activities that may involve exposure to blood and all other body fluids (including contact with mucous membrane and non-intact skin), during contact precautions and outbreak situations<sup>(13)</sup>. As for the physical assessment of the patient, only20.9% thenurses would check oxygen saturation before applying

As for the physical assessment of the patient, only20.9% thenurses would check oxygen saturation before applying oxygen to the patient, and only a small minority of them would check respiratory rate (16.4%).

The study further showed that only about quarter of the respondent nurses would explain therequired procedures to the patient (23.9%).This result disagrees witha correspondentresultobtained by a study done in Australia 2012 to determine patients' and nurses' perspectives on oxygen therapy. That resultshowed that all nurses describe various factors they perceived as having an impact on the patient's compliance with oxygen therapy, educate the patient about the need for oxygen therapy and reassure them about maintaining compliance with it<sup>(5)</sup>. Another finding of the reviewed study revealed that about quarter of the nurses (26.9%) adjust oxygen flow rate (1/m) appropriately. Regarding monitoring of patients after administering oxygen, the researcher found that (77.6%) of the nurses did not monitor oxygen saturation by pulse oximetry. It is similar to the finding of a study done in Ghana to gain full understanding of nurses' perspectives on clinical administration of oxygen with in the emergency and immediate post-operative environment whichrevealed that nurses did not monitor and assess the patient after administering oxygen apart from the routine monitoring of vital signs (4 hourly)<sup>(8)</sup>. Regarding nurses'documentation, most of the items that should be documented after applying oxygen to patientswere not actually applied by the nurses (date of administration 65.7%, time of administration (67.2%), O<sub>2</sub> flow rate (65.7%), respiratory rate(64.2%), SPO<sub>2</sub>(67.2%), nurse's name(65.7%) and nurse's signature(68.7%)). Nurses should document the date of oxygen administration, time of oxygen administration, the type of delivery device, oxygen flow rate, SPO<sub>2</sub>, respiratory rate (14), tailed with their name and signature. Finally, the current study revealed that there was knowledge gap and poor practice among nurses who are working at the Emergency department of Omdurman Teaching Hospital at the time of the study, a result which is similar correspondent results obtained by all of the three studies conducted in the UK, Ghana and Australian college for critical care nurses.

### Conclusion

On the basis of the obtained results described above, the researchersconclude that: the majority of respondent nurses working in ED at the time of the study had a diploma degree training.Nurses' with a minimal chance of knowledgeregardingthemajor indications of oxygen administration was fair. Nonetheless, their regarding the appropriatemethods used to assess patients' needs to oxygen administrationwas poor. That is in addition to the following basic points indicated by the findings:

- Nurses' implementation of oxygen therapyis insufficient.
- Documentation was observed by only a small minority of nurses.

- Association between the nurses'qualification and the following variables was statistically significant:
  - Nurses' knowledge about the major indications of oxygen administration.
  - Nurses' knowledge about low flow rate oxygen delivery devices.
- Association between the nurses 'experience and their knowledge regarding the methods used to assess patients' needs to oxygen administration was notstatistically significant.

#### References

- 1. Doriscoll B R, Howard L, Davison A G. *Emergency Oxygen Use in Adult Patients*. Journal of British Thoracic Society. 2008;63:1-68. Available at: http://www.ncbi.nlm.nih.gov/pubmed/21853838. Accessed in October 2015.
- Ganeshan Arul, Hon Lye Quen and SoonawallaZahir F. Oxygen: Can We Prescribe it Correctly. European Journal of International Medicine. 2006;17:355-359. Availableat: <a href="http://www.ncbi.nlm.nih.gov/pubmed/1686401">http://www.ncbi.nlm.nih.gov/pubmed/1686401</a>
   Accessed in August 2015.
- 3. Jindals K. *Oxygen Therapy: Important Consideration*. Journal of Indian journal of chest disease and allied science.2008 ;50:97-107. Available at: <a href="http://medind.nic.in/iae/t08/i1/iaet08i1p97.pdf">http://medind.nic.in/iae/t08/i1/iaet08i1p97.pdf</a>. Accessed in June 2015.
- 4. Murphy R. Emergency Oxygen Therapy For The Breathless Patients. Journal of Emergency Medicine. 2001; 18:421-423. Available at:-http://medind.nic.in/iae/t08/i1/iaet08i1p97.pdf Accessed in August 2015.
- 5. EaswoodGleen M, O'connell Bev, cnsidine Julie and Gardner Anne, *Patients' And Nurses' Perspectives on Oxygen Therapy*. Journal of advanced nursing. 2008;65:634-641.
  - Availableat:http://onlinelibrary.wiley.com/doi/10.1111/j.13 65-2648.2008.04933.x/full.accessed in June 2015.

- 6. Eastwood Gleen M. Critical Care Nurses Opinion and Self-Reported Practice Of Oxygen Therapy. Journal of Australian Critical Care. 2012; 25:1. Available at: http://www.ncbi.nlm.nih.gov/pubmed/21715182 . accessed in December 2015.
- 7. D Glenn, Israel. Determing sample siz<sup>e1</sup>.2015.Available at: https://edis.ifas.ufl.edu/pdffiles/PD/PD00600.pdf. Accessed in October 2015.
- 8. Lemma Grima. 2015. Assessment of nurses Knowledge, attitude and practice about oxygen therapy at emergency department.

  Available at:http://hdl.handle.net/123456789/6881pdf.Accessed at December 2015.
- 9. luckmann Joan, kate Sweeney. Saundres manual of nursing care. First edition. United States of America. WS.saundrer.1997.
- 10. Branson Richard D, Johannigman Jay A.Pre-hospital oxygen therapy. Journal of respiratory Care.2013;58:1. Available at:http://www.ncbi.nlm.nih.gov/pubmed/23271821. Accessed on September 2015.
- 11. Davis Charles Patrick. Hypoxia and hypoxemia. 2015. Available at:-http://www.medicinenet.com .Accessed on October 2015.
- 12. Medfotd Andrew, Bowen Jennie&Harvey John. Improved oxygen prescribing using nurse facilitated remainder.British journal nursing. 2009;18:730-734.Available at:http://www.ncbi.n/m-nih.gov/pubmed.com. accessed on june 2009. Accessed on August 2015.
- 13. World health organization. Hand hygiene: why, when, how. 2009. Available at:file:///C:/Users/pc/Downloads/Hand\_Hygiene\_Why\_How \_and\_When\_Brochure.pdf. Accessed on October 2015.
- 14. Eckman Margaret ed. 2013. lippincott's nursing procedures. Sixth edition. 2013. china. Williams lippincot, wilkins.2013.